
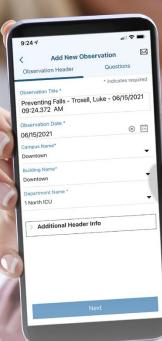


Tracers with AMP[®]



The premier patient safety platform for continuous compliance, digital tracing and rounding.



Powerful, multifunction tool helps you do more with less

Today, mounting financial challenges and staff shortages may be forcing you to do more with less — often impacting patient safety.

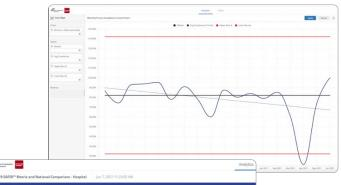
We want to help you meet these challenges head on by providing you with a more efficient tomorrow. Tracers with AMP® enables leaders like you to efficiently collect, analyze and visualize real-time data. Eliminate hours of manually manipulating data by accessing user-friendly, interactive dashboards and easy-to-build automated reports that will help you proactively identify risk areas, prioritize improvements, compare key performance indicators, document changes and track progress over time. Safe patient care depends on the right data and right decisions. With a variety of data collection and mining capabilities, this single platform breaks down data silos and empowers you to aggregate and visualize the data to support analysis and decision-making allowing you to put the most impactful actions in place. Now this trusted platform can help you accomplish even more with the inclusion of new rounding capabilities making this your complete go-to solution.

INTEGRATING THE RIGHT DATA TO MAKE THE RIGHT DECISIONS

This web and mobile platform helps your organization collect and aggregate data for:

- Joint Commission accreditation and certification program requirements
- Centers for Medicare and Medicaid Services (CMS)
 Conditions of Participation (CoPs)
- Rounding activities related to patient safety, patient care, environment of care, infection prevention, leadership and management

Through our business intelligence solution, *Illuminate Analytics*[™], data collected through Tracers with AMP® can be seamlessly integrated with findings from mock surveys conducted by JCR consultants, your Joint Commission Requirements for Improvement (RFI), and *SAFER*® data allowing you get a complete picture of your data. This tool provides compelling visualizations to help draw meaningful, actionable conclusions from multiple disparate data sources to strengthen the quality and safety of the care you provide. An Application Programming Interface (API) integration is available that allows you to create an automated process to securely transfer selected Tracers with AMP[®] data on a regular basis to internal data warehouses.



M	ly Hospital SAFER◎ Distributi	on					
Ay Hospital SAFER™ Matrix Distribution - click a	cell for details						
0.85%							
1.71%	5.56%	5.13%					
10.68% Moderate / Limited	25.64% Moderate / Pattern	4.70% Moderate / Widespread					
30.77%	13.68%	1.28%					



TRACERS WITH AMP

3

Transforming your work with Tracers with AMP®

MAINTAIN CONTINUOUS COMPLIANCE

Tracers with AMP[®] gives you access to a comprehensive library of tracer questions linked to Joint Commission Elements of Performance (EPs), which helps you track data for Joint Commission readiness. Based on these tracer questions, you can create robust reports that allow your team to help determine trends and the most pressing issues across your organization or system.

For an additional fee, your organization will gain access to Centers for Medicare & Medicaid Services' (CMS) worksheets and checklists that allow you to analyze your performance against CMS regulations for Hospital, Critical Access Hospital, and Ambulatory Surgical Center programs.

- Conduct compliance self-assessments, cross-referencing A-tags, C-tags, K-tags, E-tags and Q-tags
- Crosswalk CMS CoPs and Joint Commission standards

TRACERS WITH AMP® MAKES STAYING IN COMPLIANCE EASIER

- Compare your performance to national Joint Commission benchmarks, such as SAFER[®] distribution, a hospital self-assessment or Joint Commission Requirements for Improvement (RFI)
- Track and approve Plans of Corrections
- Download and submit your Focused Standards Assessment (FSA)
- Track Plans of Action (POA)
- Crosswalk Joint Commission standards and EPs to CMS CoPs
- Download Evidence of Standards
 Compliance (ESC) and multiple cycles of
 RFIs to analyze findings over time
- Seamlessly integrate data from mock surveys conducted internally and by JCR consultants

Life Safety Code (K-t	View By:	All Regulations						Print Col
§482.1: Basis and scope.	Tags	Regulations	Individual Compliance	Final Compliance	History	Findings Documentation	Tracer	Print/Email
§482.11: Compliance with Federal, State and Local Laws	Bulk Upd							
§482.12: Governing Body	-	General Requirements - Other						
§482.13: Patient's Rights	K100	List in the REMARKS section any LSC Section 18.1 and 19.1 General Requirements that are not addressed by the provided K-tags. Read More	Not Assigned	02/16/2021	:			⊜ ⊠
§482.15: Emergency Preparedness		Building Rehabilitation	-					
§482.21: Quality Assessment and Performance Improvement Program	K111	Repair, Renovation, Modification, or Reconstruction Any building undergoing repair, renovation, modification, or reconstruction Read More	Not Assigned	07/30/2020				0 0
§482 22: Medical staff	K112	Sprinkler Requirements for Major Rehabilitation If a nonsprinklered smoke compartment has undergone major rehabilitation the automatic sprinkler requirements Read More			ŧΞ			
§482.23: Nursing Services			Not Assigned	02/16/2021	•=			8 8
§482.24. Medical Record Services	K131	Multiple Occupancies - Sections of Health Care Facilities Sections of health care facilities classified as other occupancies meet all of the following: - Read More		07/30/2020	Ē			
§482.25. Pharmaceutical Services			Not Assigned					8 2
§482.26. Radiologic Services	K132	Multiple Occupancies - Contiguous Non-Health Care Occupancies Non-health care occupancies that are located immediately next to a Health Care Occupancy, but Read More	Not Assigned	02/16/2021	Ē			e =
§482.27: Laboratory Services								
§482.28: Food and Dietetic Services	K133	Multiple Occupancies - Construction Type Where separated occupancies are in accordance with 18/19.1.3.2 or 18/19.1.3.4, the most stringent construction type Read More	Not Assigned	02/16/2021	ŧΞ			-
§482 30: Utilization Review								≜ ⊠
§482.41: Physical Environment		Building Construction Type and Height	-					
§482.42: Infection Prevention and Control and Antibiotic Stewardship Programs	K161	2012 EXISTING Building construction type and stories meets Table 19.1.6.1, unless otherwise permitted by 19.1.6.2 Read More	Not Assigned	02/16/2021				e 🛛
§482.43 Discharge Planning		Roofing Systems Involving Combustibles 2012 EXISTING Buildings of Type I (442), Type I (332), Type II (222), or Type II (111) having roof systems employing Read More	Not Assigned	0	:=			
§482.45: Organ, Tissue and Eye Procurement								
§482.51: Surgical Services								
§482 52: Anesthesia Services		Interior Nonbearing Wall Construction Interior nonbearing walls in Type I or II construction are constructed of noncombustible or limited-		0	-			
§482.53: Nuclear Medicine Services	K163	interior nonceaning wails in Type For it construction are constructed or noncombustible or limited- combustible materials. Interior Read More	Not Assigned	0	•			8 2

FACILITATE DATA-DRIVEN DECISIONS

Tracers with AMP[®] allows you to streamline reporting using aggregated data from multiple disparate sources. Build interactive reports and dashboards to view and analyze data. Quickly identify key performance indicators and drill down to gather additional insights or predictive trends, which helps you to better understand your data so you can make the best decisions to improve patient safety.

BETTER UNDERSTAND YOUR DATA SO YOU CAN MAKE THE BEST DECISIONS

- Digitally manipulate data
- Pinpoint risk areas
- Identify root and causative factors
- Prioritize areas for improvement
- Effectively allocate available resources
- Document changes
- Monitor progress

CREATE EFFICIENCIES AND SAVE TIME AND MONEY

Go beyond accreditation by using a single platform to collect and view data across departments and locations. With Tracers with AMP[®], multiple teams or departments can work together to standardize processes. Stop using siloed tools and consolidate your systems with an integrated platform.



USE ONE INTEGRATED PLATFORM ACROSS DEPARTMENTS & LOCATIONS

- Prioritize time by quickly identifying risk areas vs. high-performing areas
- Identify best practices and standardize across your system
- Crosswalk from Joint Commission standards and EPs to the related state regulations with the Edition Compliance Monitor Plus[®] integration
- Create and assign tasks to facilitate follow-through with actionable items
- Monitor, measure and create reports for key quality indicators

ENHANCE COMMUNICATION

A standardized practice used across your entire organization or system creates transparency and increases communication by providing automated reports for your governing board, leadership and frontline staff. Bridge silos across your organization to improve collaboration and teamwork in areas such as quality, compliance, environment of care, infection prevention and pharmacy.

BRIDGE SILOS ACROSS YOUR ORGANIZATION

- Schedule tracer frequency by site
- Assign tasks that require follow-up and a call to action
- Assign tracers to staff and delegate scoring assignments

HEALTH CARE SETTINGS

Tracers with AMP[®] is practical for all health care settings across the continuum of care, giving you the ability to see a high-level view of your organization or system and conduct a deep dive into specific departments or locations.











HOSPITAL

AMBULATORY

BEHAVIORAL

LABORATORY

ASSISTED LIVING COMMUNITY



HOME CARE

6



NURSING CARE CENTERS

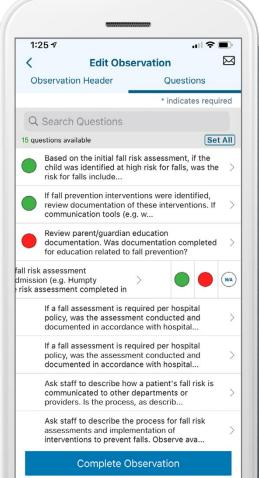


OFFICE-BASED SURGERY



DISEASE-SPECIFIC CARE

The mobile app allows you to optimize tracer usage throughout your organization, quickly add notes via a voice-to-text feature, and upload photos for inclusion in reports.



Identify risk, make improvements, sustain excellence

COLLECT THE DATA

- Determine data to be collected through a library of customizable questions
- Schedule data collection frequency
- Use observation forms to collect data and use the mobile app for efficiency

UNDERSTAND THE DATA

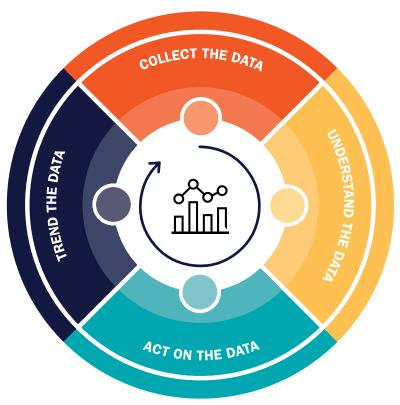
- Create custom dashboard views
- Analyze data with interactive dashboards
- Identify risk areas

$\ensuremath{\boxtimes}$ act on the data

- Allocate available resources
- Set up automated notifications
 Assign tasks where follow-up and
- a call to action is necessary

TREND THE DATA

 Utilize reports and dashboards to track trends and improvements



Only Tracers with AMP[®] boasts these unique features



Comprehensive set of rounding tools, Joint Commission accreditation tools, and CMS tools



Ability to combine data from multiple sources, including data collected through the tool, findings from mock surveys, Joint Commission Requirements for Improvement (RFI), Evidence of Standards Compliance (ESC) and SAFER® Matrix data



Customer access to Clinical Advisors, who are clinicians with a deep understanding of Joint Commission standards, tracer methodology, performance of mock surveys, and workflows



A library with hundreds of customizable tracer templates across the continuum of care for Joint Commission Elements of Performance (EPs) and CMS Conditions of Participation (CoPs)



Suitability across the continuum of care, providing systemwide visibility



FOR ADDITIONAL INFORMATION

Visit our website www.jcrinc.com/tracers-with-amp, or email us at eproductmanager@jcrinc.com.

The Joint Commission is a private, not-for-profit organization dedicated to continuously improving the safety and quality of care provided to the public. Joint Commission Resources, Inc. (JCR), a wholly controlled, not-for-profit affiliate of The Joint Commission, is the official publisher and educator of The Joint Commission.

The use of Joint Commission Resources consultative technical or advisory services is not necessary to obtain a Joint Commission Accreditation award, or does it influence the granting of such awards.